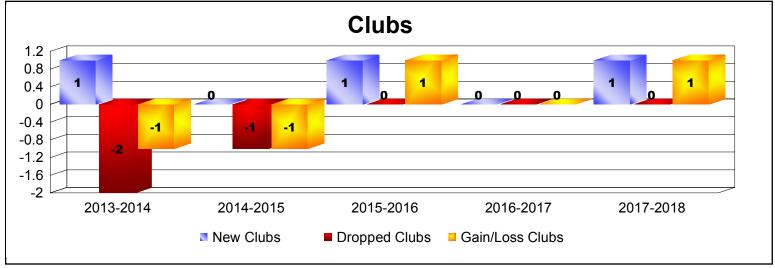
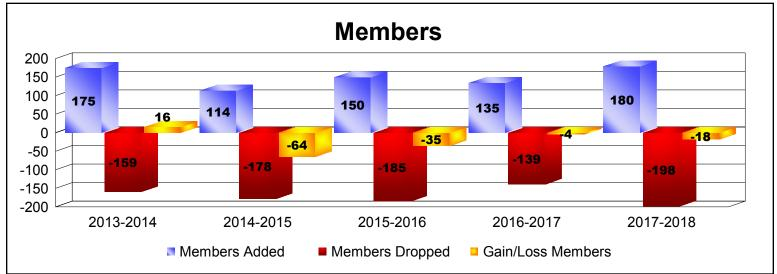
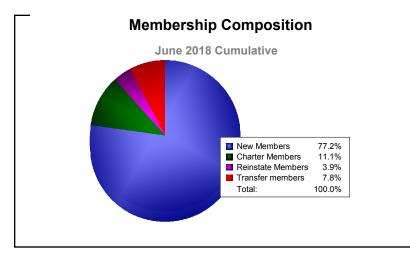
District 103 C

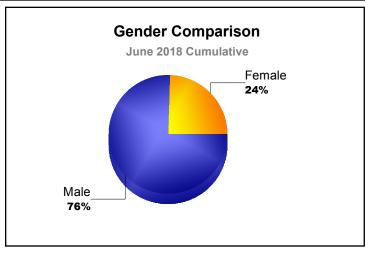
As of June 2018 Cumulative

Year	New Clubs	Dropped Clubs	Gain/ Loss Clubs	New Members	Charter Members	Reinstate Members	Transfer Members	Total Member Added	Total Members Dropped	Gain/ Loss Members
2013-2014	1	-2	-1	134	20	6	15	175	-159	16
2014-2015	0	-1	-1	92	0	7	15	114	-178	-64
2015-2016	1	0	1	116	23	1	10	150	-185	-35
2016-2017	0	0	0	122	1	5	7	135	-139	-4
2017-2018	1	0	1	139	20	7	14	180	-198	-18
Average	1	-1	0	121	13	5	12	151	-172	-21









MBR0065 Page 1 of 1 8/27/2018 9:22:07AM